

A1 An overview of the 2017 Certificate in Business Accour	nting (Cert BA) 2
Introducing the BA1 syllabus	3
Understanding the BA1 syllabus	4
What has changed in the 2017 BA1 syllabus?	6
How will you study for your BA1 assessment?	7
Understanding the BA1 objective test assessment	9
BA1 exam question practice	11
Improving your exam technique	12
Booking your assessment	13
Your assessment day	14
What next?	15

'Congratulations — you are at the start of an exciting, challenging and rewarding career in business finance. You will develop skills and knowledge recognised by employers worldwide and your career opportunities will be enhanced as you progress through the CIMA qualification.

Good preparation is key to success in CIMA exams — you will reap rewards for being focused and studying hard. This 'Study and Exam Guide' has been written by experts involved in the development of the syllabus and assessment and it is, therefore, invaluable reading to help you get your studies started.

Good luck with your future CIMA assessments'.

Peter Stewart
Director of Learning, CIMA

Read this guide for:

- 1. A better understanding of the BA1 syllabus
- Advice on your study options and planning your studies
- Guidance on your BA1 assessment including exam techniques
- Information on booking your assessment, your exam day and your results

An overview of the 2017 Certificate in Business Accounting (Cert BA)

The 2017 Certificate in Business Accounting will provide you with the skills that employers are looking for, now and in the future.

The 2017 Certificate in Business Accounting is made up of four subjects:

- 1. BA1 Fundamentals of Business Economics
- 2. BA2 Fundamentals of Management Accounting
- 3. BA3 Fundamentals of Financial Accounting
- **4.** BA4 Fundamentals of Ethics, Corporate Governance and Business Law

You can study for these subjects, and take the assessments, in any order. You can study for them one at a time or you can study a combination of the subjects at the same time.

The Certificate in Business Accounting is a standalone qualification and you will be awarded the designatory letters 'CIMA Cert BA' upon completion of it.

The qualification is also an entry route to CIMA's Professional Qualification - the skills and knowledge that you acquire will prepare you for this next level of assessments.

Introducing the BA1 syllabus

This subject primarily covers the economic and operating context of business and how the factors of competition, the behavior of financial markets and government economic policy can influence an organisation. It also deals with the information available to assist management in evaluating and forecasting the behaviour of consumers, markets and the economy in general.

The focus of this syllabus is to provide you with an understanding of the areas of economic activity relevant to an organisation's decisions, and within this context, the numerical techniques to support such decisions.

The BA1 syllabus comprises the following topic areas:

- A. Macroeconomic and institutional context of business (25%)
- B. Microeconomic and organizational context of business (30%)
- C. Informational context of business (20%)
- D. Financial context of business (25%)

The percentage weighting shown against each topic area is the syllabus weighting. It is important to study all areas, as all syllabus topics will be examined.

Understanding the BA1 syllabus

The syllabus is made up of lead learning outcomes, related component learning outcomes and indicative syllabus content.

The four syllabus topic areas contain one, or more, lead learning outcomes.

For example:

Syllabus topic A. Macroeconomic and institutional context of business

Contains the following lead learning outcome:

Explain the principal factors that affect the level of a country's national income and the impact of changing economic growth rates and prices on business'

Each lead learning outcome is made up of one or more component learning outcomes. So one of the component learning outcomes related to the lead learning outcome above is:

'Explain determination of macroeconomic phenomena, including equilibrium national income, growth in national income, price inflation, unemployment, and trade deficits and surpluses.'

And the indicative syllabus content is:

'The causes of changes to the equilibrium level of national income using an aggregate demand and supply analysis and the elements in the circular flow of income.' It is important that you have a good understanding of all of the syllabus topic areas and component learning outcomes as any area of the syllabus may be examined.

Read the full BA1 syllabus.

Understanding the BA1 syllabus (continued)

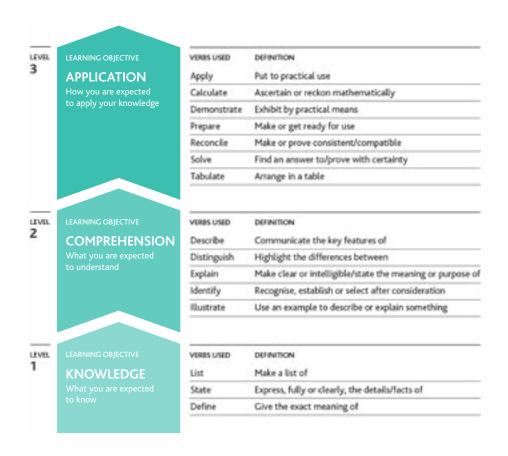
The verb hierarchy

Each verb used in the learning outcomes relates to a specific learning objective.

For example, the verb 'explain' (in the learning outcome given above) is a Level 2 learning objective under 'Comprehension'.

The following table lists the three learning objectives that relate to the Certificate in Business Accounting subjects, and the verbs that may appear in the syllabus learning outcomes.

Consider the verbs that are used in the BA1 syllabus learning outcomes and where they sit in the verb hierarchy table – the verb used will help you understand the level of learning required.




What has changed in the 2017 BA1 syllabus?

If you were studying under the previous 2011 Certificate in Business Accounting syllabus you will find it useful to know where syllabus content has been moved, added or remains the same in the BA1 syllabus. We have produced a transition guide to identify these changes for you.

Read our BA1 transition guide for full details.

Mathematics is an essential underpinning knowledge for the Certificate subjects. Our free online maths modules will help ensure that your maths skills are up to speed – have a look at them as part of your preparation.

Access our free mathematics modules.



How will you study for your BA1 assessment?

You can choose how to study for your BA1 assessment - think about what will suit your needs and lifestyle.

- 1. Where and when can you study?
- 2. How many other commitments do you have?
- 3. What kind of learner are you?
- **4.** When do you want to take your assessment?

<u>Visit the CIMA Study Shop</u> to find all of the CIMA approved study materials, tools and courses available for BA1.

CIMAconnect has a range of free study resources to help you prepare for your assessment including articles, blogs, videos and webinars. You can also chat online with fellow students worldwide.

Join the BA1 CIMAconnect study group.

You can:

- Follow a taught course with a CIMA accredited tuition provider
- Self study with our official CIMA study material
- 3. Study online with cimastudy.com
- 4. Use a combination of the above
- 5. Use the CIMA Self Study guide for BA1.

How will you study for your BA1 assessment? (continued)

Planning your BA1 studies

Good preparation is key to passing the exam so once you have decided how you will study you need to produce a study plan.

Tips for producing a good study plan:

- 1. Be realistic about how much you need to cover and the time available set achievable targets.
- 2. Be committed and stick to your study plan.
- 3. Be protective of your allocated study time
- **4.** Find somewhere quiet to study (at home, at work, at the local library)
- **5.** Break your study time into shorter sessions and give yourself short breaks
- 6. Add variety into your study sessions read a chapter of your text book, try some sample questions, read a related article on CIMAconnect
- 7. Review your last study session and be honest about your strengths and weaknesses

Use the <u>self-study guide</u> as a starting point for creating your own personal study plan.

Check out our videos on preparing for Cert BA exams on **CIMAconnect.**

Understanding the BA1 objective test assessment

Your BA1 assessment will be two hours long. It is a computer based assessment that comprises 60 compulsory objective test questions.

Objective test questions

A range of objective test questions may be used in the exam. Examples of the different styles are multiple-choice, multiple-response, number entry, hotspot and drag and drop.

Your results and feedback

You will be given a provisional pass or fail grade when leaving the test center. Your final grade (pass, marginal fail or fail) including an indicative guide to your performance against each syllabus section will be published to MY CIMA within 48 hours of sitting the exam.

Find out more about your exam results and feedback from our exam results area on CIMAconnect.

Understanding the BA1 objective test assessment (continued)

Calculators

You are allowed to take a non-programmable calculator from a pre-approved list into your assessment. The exam administrator will check that your calculator matches a model from the pre-approved list and they will re-set it before your assessment.

You do not have to take your own calculator. A computer based calculator will also be available as part of your assessment.

Read our calculator guidance document.

Familiarising yourself with the assessment software

Before your assessment, it is useful to know what the assessment will look like, the types of questions you will see and how the functionality works.

The 'CIMA Question Tutorials' will give you a walkthrough demonstration of the assessment technology and functionality so you can be familiar with how the online system works. <u>practice exam</u> to learn how to navigate your way through the computer-based assessments and use the practice exam to become familiar with the operations of computer-based testing.

Maths tables and formulae

The following tables and formulae will be provided in your BA1 objective test exam:

- Present Value
- 2. Cumulative Present Value
- 3. Internal Rate of Return formula
- 4. Pearson Correlation Coefficient formula
- 5. Spearman's Rank Correlation formula
- 6. Least square's regression A and B

BA1 exam question practice

Exam question practice is essential and is key to success.

We have produced sample **BA1 questions** to help you understand how each syllabus topic could be examined. These questions are to be used to familarise yourself with the types of questions you're likely to get in the exam, but should not be used for practice.

You can get exam question practice through:

- CIMA Aptitude an online question bank that simulates the objective test assessments
- CIMA's official BA1 Study Text and Exam Practice Kit

<u>Visit the CIMA Study Shop</u> for more information.

Improving your exam technique

Good exam technique can be the difference between a pass and a fail on your assessment day.

You need to have a strategy for how you will approach the 60 questions and how best to use your two hour assessment time.

Watch our two part video on Cert BA exam technique and time management, available on **CIMAconnect**.

Booking your assessment

You will take your assessment at a Pearson Vue test centre. There are over 5,000 Pearson VUE test centres in 178 countries. You can take your assessment at a time and place that suits you.

Find your closest Pearson VUE centre.

To book your assessment follow these four easy steps:

- 1. Log into your MY CIMA account
- 2. Make sure your details are up-to-date and settle any outstanding payments on MY CIMA
 You won't be able to schedule an exam if you have any outstanding payments. Choose to pay for your exam now, or choose to pay for it later.
- Select 'Schedule your exam' on MY CIMA
 You'll then be transferred to the Pearson VUE website –
 you won't need to log on again.
- 4. Schedule your exam(s)
 Choose the exam(s) you want to sit and go through
 the payment process (unless you have chosen to pay later).
 Once this has been processed you'll be transferred back to MY CIMA.

Read this blog and see if you are ready to take your assessment.

Your assessment day

Getting there

Give yourself plenty of time to get to your Pearson Vue test centre. Plan your journey in advance, if you aren't sure how to get there then it is a good idea to do a practice run before assessment day.

Identification

You will need to show two forms of identification at the test centre.

A current valid passport is recommended as your primary form of identification. Alternatively, you may use one of the following documents:


- Photocard driving licence
- Government-issued identification card

Please note that in order for either of the above to be accepted, these documents must have been issued in the country where you are being assessed. For example a UK photocard driving licence will only be considered to be a valid form of identification if your test centre is located in the UK and a government issued ID card can only be used in the country it was issued in.

You will also be required to present a second form of identification with your full name and signature. For example a signed debit or credit card.

No other forms of identification are acceptable.

Watch our video for more guidance on what to expect when you take your assessment.



What next?

Make this guide easily accessible and use it as a reference point as it contains a wealth of useful information and links to important resources.

Look out for more communication from CIMA via direct emails and new blogs, discussions and study resources on the BA1 CIMAconnect group.

Good luck with your BA1 studies!



Chartered Institute of Management Accountants

Chartered Institute of Management Accountants

The Helicon, One South Place London, EC2M 2RB United Kingdom

cima.contact@cimaglobal.com

Tel: +44 (0)20 7663 5441

© 2016, The Chartered Institute of Management Accountants